



Taurus Germany (CMBS) 2006-1 - DEAL SUMMARY REPORT

Report Date

25-Jan-21

Prior Report Date 23-Oct-20

Note Payment Date

22-Jan-21

Next Report Date 23-Apr-21

Pages

Deal Overview 1 - 8

Individual Loan Summaries 9

Issuer Information 10 - 11

Counterparty Details 12 - 13





PORTFOLIO INFORMATION

Original Collateral Cut Off Date	01-May-06			
Collateral Cut-Off Date	18-Jan-21			
Portfolio Reporting Period	19th October 2020 - 18th January 2021			

Portfolio Characteristics	Data		
Currency	EUR		
Outstanding Collateral Balance as of Closing	571,088,706.00		
Outstanding Collateral Balance As of Current Period	24,892,464.61		
Number of Tranches Outstanding as at Closing	13		
Number of Tranches Prepaid/Repaid in Full\Realised Principal Loss	12		
Number of Tranches Outstanding as of Current Period	1		
Number of Loans Prepaid/Repaid in Full as of Current Period	0		
Current Unscheduled Principal Payments	0.00		
Current Scheduled Payments	0.00		
Number of Properties as of Closing*	35		
Number of Properties as of Current Period	0		
Portfolio Open Market Value as of Closing	822,845,682.00		
Portfolio Open Market Value as of Current Period	-		
Portfolio Weighted Average Projected ICR	-		
Portfolio Weighted Average LTV	-		
Portfolio Weighted Average Loan Term	- -		





WHOLE LOAN

Orig	ginal Informati	Currer	* Most Recent Information					
Loan Name	Loan Name Loan Number No. of Properties Original Balance No. of Properties Current Ending B		Current Ending Balance	Covenant Trigger Level				
Eddi Name	Loan Hamber	No. of Froperties	Original Balance	No. of Froperties	Current Enamy Bulance	ICR	DSCR	LTV
The Barnes Portfolio	11151949	7	64,785,000.00	0	-	-	-	-
The East West Portfolio Loan (Rowan)	17000006	9	128,385,500.00	0	-	-	-	-
The Bremen Loan (Haven / Project Norman)	11051424	1	66,250,000.00	0	44,175,155.19	-	-	-
The Ruhr Portfolio Loan (Larmaq)	11052364	14	27,250,000.00	0	-	-	-	-
The Carl Benz Loan (Landloan)	11151238	1	3,600,000.00	0	-	-	-	-
The Bewag Berlin Loan (Taunus Holdings)	15000025	1	166,500,000.00	0	-	-	-	-
The Hanse Centre Loan (Hans / Triumph)	15000026	1	68,000,000.00	0	-	-	-	-
The Walzmuhle Loan (Tower Green Properties)	15000024	1	61,000,000.00	0	-	-	-	-
The Baubecon Multifamily Portfolio Loan	15000028	0	101,400,000.00	0	-	-	-	-

Total		35	687,170,500.00	0	44,175,155.19
	•				
Undrawn Facilities					

^{*} See Individual Loan Summaries for further details





SECURITISED LOAN

Orig	ginal Informati	Currer	* Most Recent Information						
Loan Name	Loan Number	No. of Properties	Original Balance	No. of Properties	Current Ending Balance	Covenant Trigger Level			
Eddi Name	Loan Hamber	No. of Froperties	Original Balance	ito. of Froperties		ICR	DSCR	LTV	
The Barnes Portfolio	11151949	7	55,397,249.00	0	-	-	-	-	
The East West Portfolio Loan (Rowan)	17000006	9	108,099,200.00	0	-	-	-	-	
The Bremen Loan (Haven / Project Norman)	11051424	1	53,378,125.00	0	24,892,464.61	-	-	-	
The Ruhr Portfolio Loan (Larmaq)	11052364	14	24,333,300.00	0	-	-	-	-	
The Carl Benz Loan (Landloan)	11151238	1	3,067,200.00	0	-	-	-	-	
The Bewag Berlin Loan (Taunus Holdings)	15000025	1	133,743,932.00	0	-	-	-	-	
The Hanse Centre Loan (Hans / Triumph)	15000026	1	51,000,000.00	0	-	-	-	-	
The Walzmuhle Loan (Tower Green Properties)	15000024	1	50,872,500.00	0	-	-	-	-	
The Baubecon Multifamily Portfolio Loan	15000028	0	91,197,200.00	0	-	-	-	-	

Total		35	571,088,706.00	0	24,892,464.61
Undrawn Facilities	_				
Ondrawn Facilities					
		1			

^{*} See Individual Loan Summaries for further details







PORTFOLIO INFORMATION

Watchlist Activity - Current Information							
Loan Name	Loan Number	Watchlist Commentary					

Special Servicing - Current Information							
Loan Name	Loan Number	Special Servicing Commentary					
The Bremen Loan	11051424	Loan was transferred to Special Servicing. Please see Asset Surveillance report for further commentary.					





PORTFOLIO INFORMATION

Loans Paid off / Refinanced - Current Information								
Loan Name Loan Number Amount % Paid								

Property Disposals - Current Information									
Loan Name	me Property Address Release Amount Date Released Comments								

Arrears Profile	Original			Current				
Arrears Bucket	No. of Loans	% by Number	Amount	% by Amount	No. of Loans	% by Number	Amount	% by Amount
Performing Balance	13	100.00%	571,088,706.00	100.00%	0	0.00%	0.00	0.00%
Defaulted Loans	0	0.00%	0.00	0.00%	1	100.00%	24,892,464.61	100.00%
Realised Losses - Current Period	0	0.00%	0.00	0.00%	0	0.00%	0.00	0.00%
Credit Event	0	0.00%	0.00	0.00%	0	0.00%	0.00	0.00%
Total	13	100.00%	571,088,706.00	100.00%	1	100.00%	24,892,464.61	100.00%
				·				
Realised Losses	0	0.00%	0.00	0.00%	1	-	0.00	-

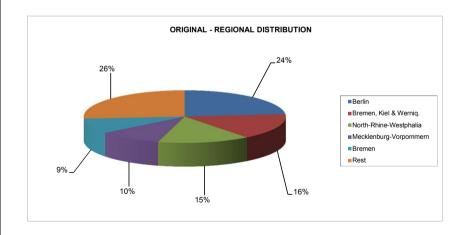




REGIONAL ANALYSIS

ORIGINAL - REGIONAL DISTRIBUTION									
Region	No. of Properties	Amount	% by Amount						
Berlin	2	134,323,950.07	23.52%						
Bremen, Kiel & Werniq.	<2,000	91,197,200.00	15.97%						
North-Rhine-Westphalia	10	84,286,848.95	14.76%						
Mecklenburg-Vorpommern	2	57,740,921.81	10.11%						
Bremen	1	53,378,125.00	9.35%						
Rest	20	150,161,660.17	26.29%						
Total	35	571,088,706.00	100.00%						

CURRENT - REGIONAL DISTRIBUTION						
Region	No. of Amount % by Amo					
Berlin	0	0.00	0.00%			
Bremen	0	0.00	0.00%			
Rhineland-Palatinate	0	0.00	0.00%			
Lower Saxony	0	0.00	0.00%			
North Rhine-Westphalia	0	0.00	0.00%			
Rest	0	0.00	0.00%			
Total	0	0.00	0.00%			



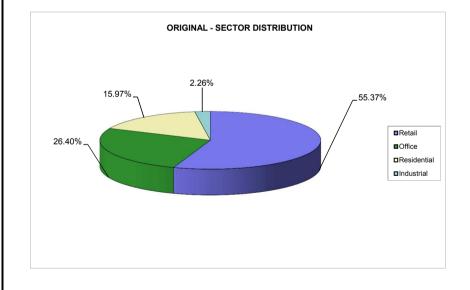




SECTOR ANALYSIS

ORIGINAL - SECTOR DISTRIBUTION						
Region No. of Amount % by Amount						
Retail	27	316,216,207.49	55.37%			
Office	7	150,763,176.51	26.40%			
Residential	0	91,197,200.00	15.97%			
Industrial	1	12,912,122.00 2.26%				
Total	35	571,088,706.00	100.00%			

CURRENT - SECTOR DISTRIBUTION							
Region No. of Amount % by Amoun							
Retail	0	0.00	0.00%				
Office	0	0.00	0.00%				
Residential	0	0.00	0.00%				
Industrial	0	0.00	0.00%				
Total	0	0.00	0.00%				







The Bremen Loan 11051424

	Securitised	Whole Loan
Original Balance	53,378,125.00	66,250,000.00
Current Balance	24,892,464.61	44,175,155.19
Interest Rate	0.1980%	0.9430%
Covenant Test		

Collateral Information				
Remaining loan term in years				
Loan Maturity Date	18-Oct-10			
Current Market Value				
Most recent Valuation Date				

^{*} All properties have been sold

		Historical Data			
	Jan-2021	Oct-2020	Jul-20	Apr-20	Cut-Off
ICR					
Securitised	N/A*	N/A*	N/A*	N/A*	2.52
Whole Loan	N/A*	N/A*	N/A*	N/A*	Unknown
DSCR					
Securitised	N/A*	N/A*	N/A*	N/A*	Unknown
Whole Loan	N/A*	N/A*	N/A*	N/A*	Unknown
LTV					
Securitised	N/A*	N/A*	N/A*	N/A*	72.50%
Whole Loan	N/A*	N/A*	N/A*	N/A*	Unknown
Net Operating Income	N/A*	N/A*	N/A*	N/A*	Unknown
Occupancy Level	N/A*	N/A*	N/A*	N/A*	100.00%

^{*} Included Default Interest

	Secui	ritised	Whole Loan		
Covenant Test	Default	Cash Trap	Default	Cash Trap	
ICR	N/A	N/A	N/A	N/A	
DSCR	N/A	N/A	N/A	N/A	
LTV	N/A	N/A	N/A	N/A	





ISSUER INFORMATION

Deal Summary				
Deal Name	Taurus (CMBS) Germany 2006-1			
Issue Date	13-Jul-06			
Report Date	25-Jan-21			
Note Interest Period	21st October 2020 - 21st January 2021			
Note Payment Date 22-Jan-21				
Next Note Payment Date	22-Apr-21			

				Note Information					
Tranche Name / Issue Name	Identifier	Legal Maturity Date	Original Tranche Balance	Tranche Balance Beginning of Period	Principal Distribution	NAI Reduction	Tranche Balance End of Period	Interest Distribution	Interest Shortfall
CLASS A	25771257 / XS0257712579	April 2015	462,000,000.00	0.00	-		0.00	0.00	-
CLASS X	25771362 / XS0257713627	April 2015	50,000.00	50,000.00	-		50,000.00	0.00	-
CLASS B	25771443 / XS0257714435	April 2015	50,000,000.00	24,892,464.61	-	-	24,892,464.61	0.00	-
CLASS C	25771524 / XS0257715242	April 2015	31,400,000.00	0.00	-	-	0.00	0.00	-
CLASS D	25771583 / XS0257715838	April 2015	27,800,000.00	0.00	-	-	0.00	0.00	-
Total			571,250,000.00	24,942,464.61	0.00	0.00	24,942,464.61	0.00	



Taurus Germany (CMBS) 2006-1



Reserve Funds and Other Cash Ledger				
Beginning Reserve Fund	-			
Cash inflow	-			
Cash outflow	-			
Ending Reserve Fund	-			
	_			

Principal Receipt				
(a) Scheduled Amortisation	-			
(b) Available Principal Prepayments	-			
(c) Principal Adjustments	-			
	-			

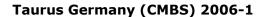
Revenue Receipt	
Borrower Interest Collections	-
Interest Rate Periodic Net SWAP Amounts	-
Basic Rate Periodic Net SWAP Amounts	-
Proceeds / Drawings from Liquidity Facility	-
Interest on Accounts and Eligible Investments	-
Interest Adjustments	-
	-

Total Receipts Available for Distribution	-
---	---

Payment to Noteholders & others	
Interest Distribution	-
Principal Distribution	-
Net Swap Distribution	-
Interest on Liquidity Draws	-
Revenue Priority Amounts	-
	-

Revenue Expenses	
Master Servicing Fee	-
Account Bank	-
Liquidity Facility Provider Fees & Expenses	-
Note Trustee Fee	-
Cash Manager	-
Principal Paying Agent(s) Fee	-
Agent Bank	-
Interest on Liquidity Drawings	-
Corporate Services Provider Fee	-
Issuer Profit Amount	-
Special Servicer	-
Liquidity Facility Subordinate Amounts	-
Surplus Distribution to Issuer	-
	_

Total Funds Distributed -







Liquidity Facility *	
Type of Facility	Liquidity Facility Provider
Name of Provider	Lloyds TSB Bank
Amount Outstanding at Beginning of Period	0.00
Beginning Facility Balance	0.00
Ending Facility Balance	0.00
Current Ratings of Counterparty (Short term)	
Rating Trigger (Short Term)	

^{*} Liquidity Facility expired 22 April 2015

Cash Manager	
Type Of Counterparty	Cash Manager
Counterparty	Elavon Financial Services DAC
Address	Block E, 1st Floor,
	Cherrywood Business Park
	Loughlinstown, Co. Dublin
	Ireland

Account Bank	
Type of Counterparty	Account Bank
Name	Elavon Financial Services DAC
Current Ratings (Short Term/Long Term)	A-1+(S&P), F1+ (Fitch), AA-(S&P), AA- (Fitch)
Rating Trigger	A-1+ /AA- (S&P), P-1/Aa3(Moodys), F- 1+/AA(Fitch)

Note Trustee	
Type Of Counterparty	Note Trustee
Counterparty	US Bank Trustee' Limited
Address	Level 5
	125 Old Broad Street
	United Kingdom

Paying Agent	
Type Of Counterparty	Paying Agent
Counterparty	Elavon Financial Services DAC
Address	Block E, 1st Floor,
	Cherrywood Business Park
	Loughlinstown, Co. Dublin
	Ireland







Irish Paying Agent & Registrar	
Type Of Counterparty	Irish Paying Agent & Registrar
Counterparty	Investec Capital and Investment (Ireland) Ltd
Address	The Harcourt Building
	Harcourt Street
	Dublin 2
	Ireland

	Servicer
Type Of Counterparty	Master Servicer
Counterparty	Link Asset Services trading as Link ASI Limited
Address	Block C
	Maynooth Business Campus
	Maynooth, Co. Kildare.
	Ireland
Contact Name	Damien Bradley
Contact Email	damien.bradley@linkgroup.ie
Website	http://loans.linkassetservices.com/

Special Servicer	
Type Of Counterparty	Special Servicer
Counterparty	Link Asset Services
Address	Link Asset Services (London) Limited
	6th Floor
	65 Gresham Street, London EC2V 7NQ
	United Kingdom

Link to E-IRP







DISCLAIMER

Unless otherwise noted, this document has been prepared by Link Asset Services trading as Link ASI Limited or one of its affiliated companies (collectively referred to as "Link Asset Services"), acting as Primary Servicer and/or Special Servicer (collectively referred to as "the Servicer") in relation to Taurus (CMBS) Germany 2006-1 PLC.

With respect to documents that have been issued as a RIS Notice, such documents have been issued by the issuer of the notes and have not necessarily been prepared by the Servicer.

Deal Summary, CMSA and Asset Surveillance reports will not generally be issued as RIS Notices.

This document is provided for information purposes to holders of the relevant notes from time to time and prospective investors who may lawfully receive, and have read, the prospectus for such notes. The information contained herein must be read in conjunction with, and is qualified by, such prospectus. This document is not directed to, or intended for distribution to or use by, any person or entity that is a citizen or resident or located in any locality, country, state or other jurisdiction where such distribution, publication, availability or use would be contrary to law or regulation or which would require any registration or licensing within such jurisdiction.

The document does not constitute any form of commitment, advice or recommendation on the part of Link Asset Services or its officers, affiliates, advisors, agents or representatives in relation to any transaction. Nothing in any of the documents on this site constitutes any promotion in respect of any invitation, endorsement or offer to invest in any jurisdiction. The document is not intended to represent an offer of securities for sale in the United States or to U.S. persons (within the meaning of Regulation S under the U.S. Securities Act of 1933, as amended (the "U.S. Securities Act").

Link Asset Services does not offer or purports to offer investment, tax, regulatory, accounting or legal advice and these documents should not and cannot be relied upon as such.

Neither Link Asset Services, nor any officer or employee thereof of Link Asset Services or any affiliate accepts any liability whatsoever for any direct or consequential losses arising from any use of information contained herein, including, without limitation, the reliance on any information, data or model, or the use of the documents in the preparation of your financial books and records. You must rely solely on your own examinations of the prospectus for the relevant notes, and consult your own investment, tax, regulatory, accounting or legal advisors prior to making any investment decisions or taking any other action relating to the information contained on this document.

Certain information contained in this document is derived from information provided to or obtained by the Servicer from third parties, including the relevant cash managers. Link Asset Services has not independently verified any of such information. Accordingly, Link Asset Services does not guarantee or provide any warranties as to their accuracy or completeness and they should not be relied upon as such.

Link Asset Services does not purport that the information contained in this document is all-inclusive or contains all of the information that an investor may require to make a full analysis of the relevant notes. Each recipient of this document must make its own independent investigation and analysis of the information and the notes and its own determination of the suitability of any investment in the relevant notes, with particular reference to its own investment objectives and experience and any other factors which may be relevant to it in connection with such investment and on such other information and advice from its own legal, accounting and tax advisers as it deems relevant and without reliance on the document.

Any modelling or back-testing included is not an indication as to future performance of the applicable notes. No representation is made by Link Asset Services as to the reasonableness of the assumptions made within or the accuracy or completeness of any modelling or back-testing contained herein.

Link ASI Limited trading as Link Asset Services is regulated by the Central Bank of Ireland under the Investment Intermediaries Act. 1995. It is registered in Ireland with Company

Registration number 315348.

The document or information contained herein (whether in whole or in part) may not be reproduced, distributed or transmitted to any other person or incorporated into another document or other material without the prior written permission of Link Asset Services.